FRCPIPE PRODUCT INFORMATION





CONTENTS

| 1.0 | INTRODUCTION | 3 |
|-----|--|----|
| 2.0 | STORMWATER PIPES & FITTINGS | 4 |
| 2.1 | FRC Pipe Overview | 5 |
| 2.2 | FRC Pipe Concrete Pipes | 6 |
| 2.3 | FRC Pipe+ Concrete Pipes | 7 |
| 2.4 | FRC Pipe R+ Concrete Pipes | 8 |
| 2.5 | FRC Pipe Fittings | 10 |
| 3.0 | SYSTEMS & SOLUTIONS | 16 |
| 3.1 | SuperTite™ Suspended Drainage System | 18 |
| 3.2 | SlimDrain™ Drainage System | 20 |
| 3.3 | Aquifer™ Linear Subsoil Drainage | 22 |
| 3.4 | SpoonDrain™ Open Channel Drainage System | 24 |
| 4.0 | CUSTOMER SALES & SERVICE TEAM | 26 |
| 5.0 | HEALTH & SAFETY | 28 |

INTRODUCTION

It's no secret, that to keep pace with our industry's ever tightening deadlines, we need to think smart. And today the smart thinking is towards modern concrete pipe design and construction.

Smarter Construction

This is about cost-effective construction through the smart combination of products, systems and processes. And it can be achieved without making sacrifices. We strongly believe that our proven products and systems enable faster, efficient and more cost effective construction.

Not only is FRC Pipe concrete pipe classified as a Reinforced Concrete Pipe (RCP) - it is longer and lighter than conventional steel RCP. Combine these benefits with a comprehensive range of fittings and accessories that also improve efficiency and reduce construction times and you have a system that is 'Smart'.

Smarter Partner

A program designed to support our customers at all levels.

This includes our customer service commitment that ensures we provide easy access to the people and information you need.

Smarter Design

It's our way of assisting designers achieve a sustainable and cost-effective outcome for a project. From providing tools that make specification easier to supplying some of the worlds smartest concrete products.

Products that deliver higher flow capacities, lighter and longer pipe lengths and systems that provide innovative cost effective solutions.

Original, innovative stormwater solutions like SlimDrain[™], Aquifer[™], SpoonDrain[™] and Super-Tite[™] drainage systems provide design solutions for many unique project challenges.



FRC™ Pipe Overview

FRC[™] Pipe reinforced concrete pipe is the smartest pipe on the block.

Built to meet a 100 year service life and with tens of thousands of kilometers of pipe laid, FRC[™] Pipe leads the market in smart pipe technology. This success has led to the release of FRC[™] Pipe+ and FRC[™] Pipe R+. Smart pipes designed to meet the needs of a diverse range of projects, applications and installation environments.

Fast.

At 4 metres long FRC Pipe offers significant installation speed advantages over shorter conventional SRC pipes. And FRC Pipes' reduced weight per metre delivers easier handling and greatly improved efficiency during installation.

Smart.

The core DNA of the FRC Pipe product range is based upon FRC Pipes' smart technologies and thinking. RCPA's unique concrete composite and innovative manufacturing process has allowed us to deliver one of the worlds smartest concrete products. It's this smart thinking that separates us from our competitors.

Proven.

For decades the FRC Pipes have proven themselves in a diverse variety of projects and installation environments. With thousands of kilometres of pipe in service, our pipes strength, durability and economic benefits are well documented and recognised by industry professionals.

Strong.

Designed to meet a 100 year service life, the range of FRC Pipe concrete pipes are recognised for their impressive strength capacity. The minimum test load of fully saturated FRC Pipe concrete pipes is, conservatively, at least the same as that for dry SRC pipe manufactured in accordance with AS4058.



FRC Pipe concrete pipes are manufactured using a high strength, light weight reinforced concrete composite. FRC Pipe is a high performance stormwater drainage pipe ideal for road infrastructure in residential and industrial subdivisions. Also ideal for commercial property developments where a high performance below ground drainage system is required.

Precision Joint Technology provides a highly accurate machined joint, with allowable variation of less than 1mm on all pipe sizes. This smart technology allows for easy pipe.


| STANDARDS | | | | | |
|-----------------------------|-----------------|--|--|--|--|
| Quality | ISO9001:2015 | | | | |
| Design | AS/NZS3725:2007 | | | | |
| Manufacture AS4139:2003 | | | | | |
| Note: Nominal length 3.96m. | | | | | |

TECHNICAL SPECIFICATIONS (FDC Ding DEINEODCED CONCRETE DIDE

installation and can be combined with other jointing options for a smart solution to challenging situations.

The standard precision rubber ring joint enables:

- Easy pipe assembly low insertion forces mean less effort to equipment and strain to join pipelines;
- · Flush pipe exterior increases ease of laying;
- Rubber v-ring seal resistant to tree root and ground water ingress.



| TECHNICAL | SPECIFICATIO | ONS (FRC Pipe | REINFORCED | CONCRETE P | PIPES) | |
|------------------------------|----------------------------|---------------|----------------|-------------------|--------------------------------|-------------------------|
| Nominal Pipe Size DN (mm) | Strength Class (AS3725) | Product Code | Pipe I.D. (mm) | Pipe O.D. (mm) | Pipe Wall Thickness (mm) | Finished Weight (kg) |
| 225 | 2 | 403124 | 233 | 272.5 | 19.75 | 105 |
| | 4 | 403133 | | 274 | 20.5 | 110 |
| | 2 | 403139 | | 346 | 22 | 151 |
| 300 | 3 | 403147 | 302 | 347 | 22.6 | 154 |
| | 4 | 403151 | | 352 | 25.1 | 173 |
| | 2 | 403159 | | 427 | 25 | 209 |
| 375 | 3 | 403166 | 378 | 430 | 26.15 | 222 |
| | 4 | 403170 | | 437 | 29.65 | 254 |
| | 2 | 402432 | 455 | 512 | 29 | 292 |
| 450 | 3 | 402450 | | 517 | 31 | 319 |
| | 4 | 401263 | | 527 | 36 | 373 |
| | 2 | 402364 | 531 | 593 | 30.5 | 361 |
| 525 | 3 | 402382 | | 604 | 36 | 429 |
| | 4 | 401380 | | 616 | 42 | 505 |
| | 2 | 402386 | | 677 | 34 | 466 |
| 600 | 3 | 402404 | 608 | 690 | 41.5 | 559 |
| | 4 | 401483 | | 703 | 48 | 653 |
| | 2 | 402408 | | 751 | 39.5 | 585 |
| 675 | 3 | 402443 | 673 | 768 | 48 | 720 |
| | 4 | 401574 | | 785 | 56 | 857 |
| | 2 | 402426 | | 802 | 41.5 | 660 |
| 750 | 3 | 402441 | 719 | 820 | 51 | 812 |
| | 4 | 401609 | | 837 | 59 | 958 |

RCPA FRCP|PE+ Dual Rubber Ring Joint with Collar

FRC Pipe+ concrete pipes are manufactured using a high strength, light weight reinforced concrete composite. This high performance stormwater drainage pipe is ideal for road infrastructure in residential and industrial subdivisions. Also ideal for commercial property developments where a high performance, below ground drainage system is required. FRC Pipe+ has the same core DNA as FRC Pipe with the addition of RCPA's Advanced Joint Technology.


| STANDARDS | | | | | |
|-------------|--------------------------|--|--|--|--|
| Quality | ISO9001:2015 | | | | |
| Design | AS/NZS3725:2007 | | | | |
| Manufacture | AS4139:2003 | | | | |
| Compliance | NSW RMS - R11 Stormwater | | | | |
| | Drainage | | | | |

Note: Nominal length 4m. All Pipes are supplied with rubber rings and FRCLube. RCPA reserves the right to supply 3.5m or 3.85m length pipes where our standard 4m lengths are not available.

Advanced Joint Technology is a robust dual v-ring joint utilising a separate collar to provide a high strength connection in addition to the accurately machined joint. This provides another construction option where additional joint strength is required.

The advanced rubber ring joint enables:

- Easy pipe assembly low insertion forces mean less effort to equipment and strain to join pipelines;
- Dual v-ring collared joint;
- High strength joint.



| TECHNICAL SPECIFICATIONS (FRC Pipe REINFORCED CONCRETE PIPES) | | | | | | | | | |
|---|----------------------------|--------------|-------------------|-------------------|---------------------|--------------------------------|-------------------------------------|--|--|
| Nominal Pipe Size DN (mm) | Strength Class (AS3725) | Product Code | Pipe I.D. (mm) | Pipe O.D. (mm) | Collar O.D. (mm) | Pipe Wall Thickness (mm) | Finished Weight (inc. collar) | | |
| 225 | 2 | 401687 | 233 | 273 | 305 | 20 | 113 | | |
| | 4 | 401691 | | 274 | | 21 | 118 | | |
| | 2 | 401696 | | 346 | | 22 | 163 | | |
| 300 | 3 | 401699 | 302 | 347 | 392 | 22 | 166 | | |
| | 4 | 401700 | | 352 | | 25 | 190 | | |
| | 2 | 401705 | | 427 | | 25 | 225 | | |
| 375 | 3 | 401708 | 378 | 430 | 476 | 26.5 | 238 | | |
| | 4 | 401709 | | 437 | | 30 | 270 | | |
| 450 | 2 | 401240 | 455 | 512 | 581 | 29 | 318 | | |
| | 3 | 401257 | | 517 | | 31 | 345 | | |
| | 4 | 404230 | | 527 | | 36 | 399 | | |
| | 2 | 401358 | | 593 | 670 | 30.5 | 395 | | |
| 525 | 3 | 401375 | 531 | 604 | | 36 | 463 | | |
| | 4 | 404231 | | 616 | | 42 | 539 | | |
| | 2 | 401462 | | 677 | 754 | 34.5 | 506 | | |
| 600 | 3 | 401479 | 608 | 690 | | 41.5 | 599 | | |
| | 4 | 404232 | | 703 | | 48 | 693 | | |
| | 2 | 404232 | | 751 | | 39.5 | 637 | | |
| 675 | 3 | 401569 | 673 | 768 | 835 | 48 | 777 | | |
| | 4 | 404233 | | 785 | | 56 | 909 | | |
| | 2 | 401596 | | 802 | | 41.5 | 714 | | |
| 750 | 3 | 401605 | 719 | 820 | 885 | 51 | 866 | | |
| | 4 | 404234 | | 837 | | 59 | 1012 | | |

FRCPIPE R+ Rigid Pipe with Collar

FRC Pipe R+ concrete pipes were

created to meet specific rigid pipe specifications for the Queensland Department of Transport and Main Roads and Vicroads and is manufactured using a high strength, light weight reinforced concrete composite. This high performance stormwater drainage pipe is ideal for road infrastructure as well as residential and industrial subdivisions.

| STANDARDS | |
|-------------|---|
| Quality | ISO9001:2015 |
| Design | AS/NZS3725:2007 |
| Manufacture | AS4139:2003 |
| Compliance | QLD Main Roads - MRTS26 VicRoads - Section 701 |


Note: Nominal length 4m. All Pipes are supplied with rubber rings and VLube. RCPA reserves the right to supply 3.5m or 3.85m length pipes where our standard 4m lengths are not available.

Advanced Joint Technology is a robust dual v-ring joint utilising a separate collar to provide a high strength connection in addition

provide a high strength connection in addition to the accurately machined joint. This provides another construction option where additional joint strength is required.

The advanced rubber ring joint enables:

- Easy pipe assembly low insertion forces mean less effort to equipment and strain to join pipelines;
- Dual v-ring collared joint;
- High strength joint.



| TECHNICAL SPECIFICATIONS (FRC Pipe REINFORCED CONCRETE PIPES) | | | | | | | | |
|---|----------------------------|--------------|----------------|-------------------|--------------------------------|-------------------------|--|--|
| Nominal Pipe Size DN (mm) | Strength Class (AS3725) | Product Code | Pipe I.D. (mm) | Pipe O.D. (mm) | Pipe Wall Thickness (mm) | Finished Weight (kg) | | |
| 225 | 2 | 404446 | 233 | 272.5 | 20 | 109 | | |
| | 4 | 404447 | | 287 | 27 | 152 | | |
| | 2 | 404448 | | 348 | 22.5 | 164 | | |
| 300 | 3 | 404449 | 302 | 359 | 28.5 | 205 | | |
| | 4 | 404450 | | 368 | 32 | 239 | | |
| | 2 | 404451 | 378 | 432 | 27 | 239 | | |
| 375 | 3 | 404452 | | 445 | 34 | 298 | | |
| | 4 | 404453 | | 456 | 39 | 350 | | |
| | 2 404454 | | 521 | 33.5 | 353 | | | |
| 450 | 3 | 404455 | 455 | 535 | 40 | 430 | | |
| | 4 | 404456 | | 548 | 47 | 504 | | |
| | 2 | 404457 | | 608 | 38 | 471 | | |
| 525 | 3 | 404458 | 531 | 627 | 48 | 594 | | |
| | 4 | 404459 | | 641 | 55 | 686 | | |
| | 2 | 404460 | | 695 | 44 | 615 | | |
| 600 | 3 | 404461 | 608 | 715 | 54 | 761 | | |
| | 4 | 404462 | 1 [| 732 | 62 | 890 | | |
| 675 | 2 | 404463 | 673 | 771 | 49 | 770 | | |
| | 3 | 404464 | | 794 | 61 | 957 | | |
| 750 | 2 | 404466 | 719 | 826 | 54 | 890 | | |





Description

RCPA manufactures an extensive range of fittings which are intended to provide maximum flexibility in the design and installation of stormwater drainage systems.

Application

As an integral part of the FRC Pipe stormwater drainage system, FRC Pipe fittings allow design flexibility and quick installation without sacrificing strength or durability.

Features

FRC Pipe fittings allow a pipeline to:

- Change direction
- Join multiple lines
- Introduce branch lines
- Connect to other pipes with or without turnings.

This flexibility of use allows for considerable time savings during design and installation.

Cost of construction is also minimised, as the need for pits can be reduced or eliminated.

Bends, junctions and saddles are available in Class 2, while SuperTite[™] to Unturned Adaptors and Unturned Couplings are available in both Class Two and Four.

Fittings can also be manufactured to meet individual project needs, including those in large sizes (ie: 525mm to 750mm).

Note: Contact RCPA on 1800 659 850 for delivery timeframes and terms and conditions.



| Pipe Diam. | Product Code | Class | Dimensions (mm) | | Approx. Mass |
|---------------|-----------------|-------|--------------------|-----|-----------------|
| (mm)* | | | O.D. | L | (kg) |
| 225 | 401686 | 2 | 345 | 310 | 10 |
| 225 | 403013 | 4 | 345 | 310 | 14 |
| 300 | 401695 | 2 | 431 | 310 | 18 |
| 300 | 403014 | 4 | 431 | 310 | 19 |
| 375 | 401704 | 2 | 520 | 310 | 19 |
| 375 | 401902 | 3 | 520 | 310 | 20 |
| 375 | 402741 | 4 | 520 | 310 | 25 |
| 450 | 401779 | 2 | 618 | 310 | 26 |
| 450 | 401903 | 3 | 618 | 310 | 28 |
| 450 | 403629 | 4 | 618 | 310 | 34 |
| 525 | 403000 | 2 | 718 | 310 | 26 |
| 525 | 403010 | 3 | 718 | 310 | 36 |
| 525 | 403011 | 4 | 718 | 310 | 46 |
| 600 | 403001 | 2 | 802 | 310 | 35 |
| 600 | 401780 | 3 | 819 | 310 | 59 |
| 600 | 413003 | 4 | 819 | 310 | 59 |
| 675 | 403002 | 2 | 837 | 310 | 45 |

Unturned to Unturned Couplings

Provides a transition from cut pipe to cut pipe.

Installation details are the same as SuperTite[™] to Unturned Adaptor. Unturned couplings are also used near pit connections to provide flexible pit joints that can accommodate differential settlement.

Installation Details

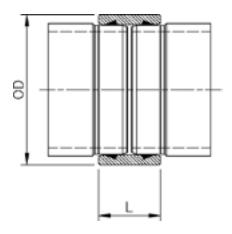
- 1. Cut the end of the pipe square with a dustless or wet masonry saw
- 2. Fit an O-ring to the cut pipe and roll up and down the barrel of the pipe to take the twist out of the ring. Position the ring as close as practical to the cut end of the pipe
- 3. 3. Do not use lubricant as the O-ring must roll along the pipe and not slide
- 4. Position the adaptor squarely over the O-ring
- 5. Using a bar and block of timber push the adaptor squarely onto the pipe.



SuperTite™ Coupling

SuperTite[™] couplings are used as standard couplings for the SuperTite[™] range of pipes and fittings. The SuperTite[™] turning is a standard spigot on the pipe or fitting, with a SuperTite[™] coupling used with dual nitrile V-rings to provide a high integrity connection.

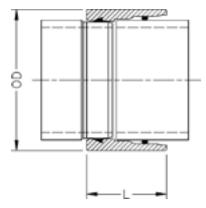
| Pipe Diam. | Product Code | Dimensions (mm) | | Mass (kg) |
|---------------|-----------------|--------------------|-----|--------------|
| (mm) | | O.D. | L | |
| 225 | 400866 | 345 | 160 | 5 |
| 300 | 400987 | 431 | 160 | 7 |
| 375 | 401129 | 520 | 180 | 12 |
| 450 | 401252 | 618 | 180 | 15 |
| 525 | 401370 | 718 | 180 | 18 |
| 600 | 401474 | 802 | 180 | 21 |
| 675 | 401568 | 837 | 180 | 26 |
| 750 | 401604 | 881 | 180 | 29 |



SuperTite™ to Unturned Adaptors

SuperTite[™] to unturned adaptors are utilised when an installer needs to attach a fitting to a pipe that has been cut and no longer has the factory machined ends. Unturned adaptors are used with both SuperTite[™] and FRC Pipe in underground applications.

SuperTite[™] to unturned adaptors are not to be used in above ground suspended applications.



| Pipe Diam. | Product Code | Class | Dimensions (mm) | | Approx. Mass (kg) |
|---------------|-----------------|-------|--------------------|-----|----------------------|
| (mm)* | | | O.D. | L | |
| 225 | 400850 | 2 | 345 | 230 | 10 |
| 225 | 400886 | 4 | 345 | 230 | 12 |
| 300 | 400972 | 2 | 431 | 230 | 14 |
| 300 | 400986 | 3 | 431 | 230 | 14 |
| 300 | 401014 | 4 | 431 | 230 | 16 |
| 375 | 401114 | 2 | 520 | 240 | 20 |
| 375 | 401128 | 3 | 520 | 240 | 20 |
| 375 | 401154 | 4 | 520 | 240 | 21 |
| 450 | 401239 | 2 | 618 | 240 | 26 |
| 450 | 401251 | 3 | 618 | 240 | 26 |
| 450 | 401272 | 4 | 618 | 240 | 30 |
| 525 | 401357 | 2 | 718 | 240 | 34 |
| 525 | 403015 | 3 | 718 | 240 | 31 |
| 525 | 401388 | 4 | 718 | 240 | 37 |
| 600 | 403030 | 2 | 802 | 240 | 41 |
| 600 | 401473 | 3 | 802 | 240 | 37 |
| 600 | 404091 | 4 | 802 | 240 | 43 |
| 675 | 403017 | 2 | 837 | 240 | 41 |
| 675 | 404227 | 3 | 871 | 240 | 45 |

SuperTite[™] Reducer

Similar in design to the FRC Pipe Reducer, the SuperTite[™] reducer allows change in diameter between SuperTite[™] or PVC pipelines.

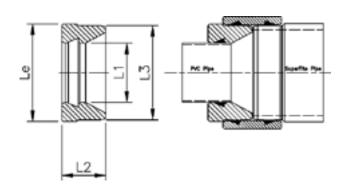
| Reducer | Product | Dimensions (mm) | | | | |
|--------------------------------|---------|-----------------|-----|-----|-----|--|
| Size Pipe X Branch. (mm) | Code | Le | L1 | L2 | L3 | |
| 225/150 PVC | 400908 | 265 | 162 | 120 | 257 | |
| 300/225 | 401085 | 350 | 252 | 120 | 336 | |
| 300/225 PVC | 401045 | 346 | 260 | 120 | 336 | |
| 375/300 | 401203 | 431 | 340 | 120 | 415 | |
| 450/375 | 401324 | 519 | 418 | 120 | 504 | |
| 525/450 | 401434 | 603 | 507 | 120 | 584 | |
| 600/525 | 401534 | 689 | 587 | 120 | 664 | |

FRC Pipe Reducer

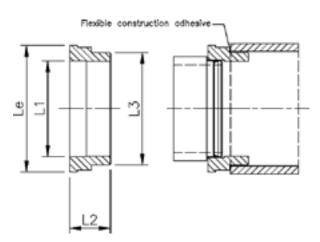
FRC Pipe reducers are an economical method of changing the pipe size in stormwater lines, often eliminating the need for a pit. To reduce more than one diameter size the installer must use multiple reducers; for example to reduce from a 375mm pipe to a 225mm pipe the installer will require a 375mm to 300mm reducer and a 300mm to 225mm reducer - these reducers will fit inside each other.

Installation Details

- 1. Fit the reducer into the socket end of the larger pipe using a bead of flexible construction adhesive
- 2. Fit the spigot end of the smaller diameter pipe with a rubber ring installed into the other end of the reducer



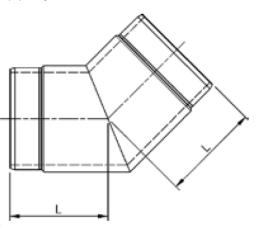
| Pipe | Product | Dimensions (mm) | | | | |
|----------------|---------|-----------------|-----|-----|-----|--|
| Diam. (mm) | Code | Le | L1 | L2 | L3 | |
| 225/150 PVC | 403121 | 235 | 163 | 70 | 228 | |
| 300/225 | 403530 | 336 | 254 | 108 | 296 | |
| 300/225 PVC | 403122 | 305 | 252 | 70 | 298 | |
| 375/300 | 403540 | 415 | 327 | 108 | 372 | |
| 450/375 | 403541 | 495 | 407 | 108 | 452 | |
| 525/450 | 403542 | 573 | 488 | 108 | 526 | |
| 600/525 | 403543 | 653 | 567 | 108 | 602 | |



45° Bend*

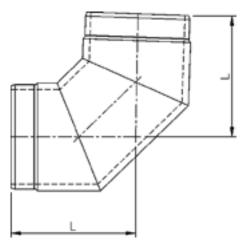
Allows the pipeline to change direction with FRC Pipe or SuperTite[™] pipe systems.

| Pipe Diam. (mm) | Product Code | Dimensions (mm) L | Approx. Mass (kg) |
|--------------------|-----------------|----------------------|----------------------|
| 225 | 400916 | 248 | 11 |
| 300 | 401053 | 248 | 14 |
| 375 | 401171 | 298 | 28 |
| 450** | 401291 | 298 | 41 |
| 525** | 401402 | 348 | 61 |
| 600** | 401511 | 348 | 77 |
| 675** | 404090 | 398 | 109 |
| 750** | 401628 | 398 | 124 |



88° Bend*

| Pipe Diam. (mm) | Product Code | Dimensions (mm) L | Approx. Mass (kg) |
|--------------------|-----------------|----------------------|----------------------|
| 225 | 400918 | 330 | 14 |
| 300 | 401055 | 395 | 24 |
| 375 | 401173 | 445 | 51 |
| 450** | 401293 | 500 | 61 |
| 525** | 401403 | 560 | 87 |
| 600** | 401512 | 625 | 120 |
| 675** | 404093 | 690 | 166 |
| 750** | 401630 | 685 | 188 |



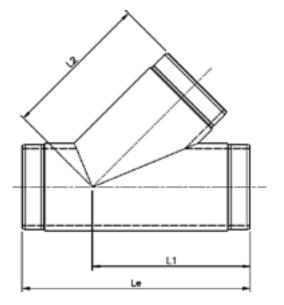
Equal Slope Junction*

| Pipe | Product | Approx. | Dime | ensions (| mm) |
|---------------|---------|-----------|------|-----------|-----|
| Diam. (mm) | Code | Mass (kg) | Le | L1 | L2 |
| 225 | 400936 | 700 | 485 | 500 | 25 |
| 300 | 401076 | 900 | 625 | 585 | 41 |
| 375 | 401194 | 1000 | 715 | 685 | 67 |
| 450** | 401315 | 1100 | 810 | 785 | 103 |
| 525** | 401425 | 1300 | 950 | 885 | 147 |
| 600** | 401525 | 1400 | 1045 | 1035 | 207 |

Note:

*Couplings required, ask RCPA on 1800 659 850 for requirements.

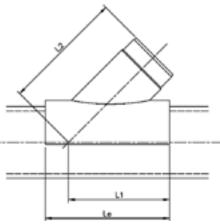
** Non-stock items, ask RCPA on 1800 659 850 for availability. Other angles can be manufactured on request.



Saddle Slope

Branch lines can be cut into the main line at any point using the saddle slope. Attached with epoxy adhesive, the saddle slope has a SuperTite™ turning.

| Saddle | Product | | | | (mm) |
|---------------------------|---------|--------------|-----|-----|------|
| Slope Pipe/ Branch* | Code | Mass (kg) | Le | L1 | L2 |
| 300/225 | 401094 | 600 | 490 | 585 | 23 |
| 375/225 | 401213 | 600 | 530 | 640 | 18 |
| 375/300 | 401214 | 700 | 580 | 700 | 34 |
| 450/225 | 401335 | 600 | 575 | 695 | 21 |
| 450/300 | 401336 | 700 | 625 | 755 | 29 |

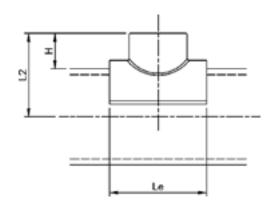


Saddle Tee Adaptor to PVC (150 DN)

150mm PVC lines can be cut into a FRC Pipe line at any point using the saddle tee adapter to PVC. Attached with epoxy adhesive, the tee adapter has a rubber v-ring included.

| Saddle | Product | Approx. | Dime | ensions (mm) | | | |
|---------------------------|---------|--------------|------|--------------|-----|--|--|
| Slope Pipe/ Branch* | Code | Mass (kg) | Le | L1 | L2 | | |
| 225/150 | 400955 | 6 | 350 | 75 | 225 | | |
| 300/150 | 401098 | 8 | 350 | 75 | 280 | | |
| 375/150 | 401218 | 9 | 350 | 75 | 320 | | |

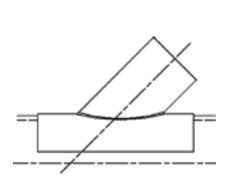
*Other sizes are available upon request, please ask RCPA on 1800 659 850 for details.



PVC Saddle Slope Adaptor to PVC

Each PVC saddle fits two FRC Pipe diameters, eg: 225 and 300, or 525 and 600 etc. All saddles have a PVC spigot end only. Each saddle is supplied with plastic straps and clips for installation. We supply and recommend Z Bond V-4 adhesive.

| Description | Product Code | Nominal Branch Size DN (mm) |
|--------------------------|-----------------|--------------------------------|
| 225/300 PVC Slope Saddle | 303734 | 100 |
| 375/450 PVC Slope Saddle | 303735 | 100 |
| 525/600 PVC Slope Saddle | 303736 | 100 |
| 675/750 PVC Slope Saddle | 303737 | 100 |
| 225/300 PVC Slope Saddle | 303738 | 150 |
| 375/450 PVC Slope Saddle | 303739 | 150 |
| 525/600 PVC Slope Saddle | 303740 | 150 |
| 675/750 PVC Slope Saddle | 303741 | 150 |
| 375/450 PVC Slope Saddle | 304670 | 225 |
| 525/600 PVC Slope Saddle | 304672 | 225 |
| 675/750 PVC Slope Saddle | 304674 | 225 |






Unique drainage solutions

The smart thinking and use of smart technologies in our core FRC Pipe concrete pipe range is equally evident in our range of innovative drainage systems.

RCPA recognise that the integration of quality components delivers tangible drainage design benefits. This has been the driving force behind the development of our range of designed solutions and components.

RCPA's unique approach to innovation has resulted in a suite of product solutions which give your project an edge. These solutions help designers achieve smart outcomes in a unique way. This innovative collection of drainage solutions retains all the inherent qualities of our unique technology.

SUPERTITE Suspended Drainage



Description

The durable SuperTite[™] Suspended Drainage System brings together smart design and concrete composite durability to give the ultimate above-ground suspended stormwater solution.

Application

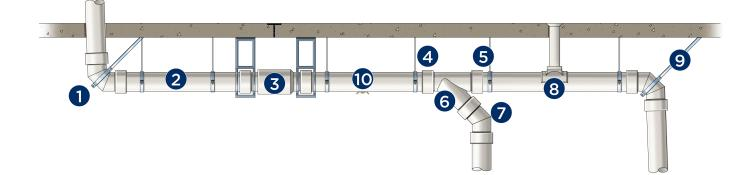
Suited to a range of projects, SuperTite™ Suspended Drainage System is constructed using high-performance reinforced concrete pipe, with its unique joint design providing a leak-resistant continuous pipeline. All pipes and fittings are manufactured from a noncombustible material, making them perfect for fire critical applications such as bridges, carparks and basements.

Features

- Unique leak resistant joint system, with a chemical resistant nitrile 'dual V' rubber ring as standard for critical applications.
- Made from a concrete composite for durability.
- Extensive range of fittings.

SuperTite Suspended Drainage System Setup

- 1. 88° SuperTite™ bend
- 2. SuperTite™ pipe
- 3. SuperTite™ expansion joint
- 4. Support bracket
- 5. SuperTite[™] coupling
- 6. SuperTite™ junction
- 7. 45° SuperTite™ bend
- 8. SuperTite™ saddle tee
- 9. Lateral brace
- 10. Clean out point



SuperTite[™] Pipe and Coupling

Technical Specifications

| | SuperTite™ Concrete Pipes (4m) | | | | | | | |
|---------------------------|--------------------------------|--------|--------|--------|--------|--------|--------|--------|
| Nominal Pipe Size DN (mm) | 225 | 300 | 375 | 450 | 525 | 600 | 675 | 750 |
| Product Code | 402373 | 402394 | 402416 | 402438 | 402380 | 402402 | 402422 | 402440 |
| Strength Class | 2 | 2 | 2 | 2 | 2 | 2 | 2 | 2 |
| Pipe ID (mm) | 233 | 302 | 377 | 455 | 531 | 608 | 673 | 719 |
| Pipe OD (mm) | 273 | 346 | 427 | 512 | 593 | 677 | 751 | 802 |
| Pipe Length (m) | 4 | 4 | 4 | 4 | 4 | 4 | 4 | 4 |
| Spigot Dia. (mm) | 257 | 336 | 415 | 504 | 584 | 664 | 733 | 783 |
| Approx Mass (kg) | 107 | 149 | 209 | 292 | 370 | 475 | 590 | 670 |

Note: Also available in 2m lengths

| SuperTite™ Cutter Pipes | | | | | | | |
|---------------------------|--------|--------|--------|--------|--------|--------|--------|
| Nominal Pipe Size DN (mm) | 225 | 300 | 375 | 450 | 525 | 600 | 675 |
| Product Code | 400940 | 401081 | 401200 | 401322 | 401432 | 401532 | 402110 |
| Pipe ID (mm) | 233 | 302 | 377 | 455 | 531 | 608 | 719 |
| Pipe OD (mm) | 257 | 336 | 415 | 504 | 584 | 664 | 733 |
| Pipe Length (m) | 2 | 4 | 4 | 4 | 4 | 4 | 4 |
| Approx Mass (kg) | 35 | 113 | 162 | 242 | 300 | 369 | 507 |

| SuperTite™ Couplings | | | | | | | | |
|---------------------------|--------|--------|--------|--------|--------|--------|--------|--------|
| Nominal Pipe Size DN (mm) | 225 | 300 | 375 | 450 | 525 | 600 | 675 | 750 |
| Product Code | 400866 | 400987 | 401129 | 401252 | 401370 | 401474 | 401568 | 401604 |
| O.D. (mm) | 325 | 418 | 510 | 605 | 690 | 780 | 839 | 870 |
| Length (mm) | 160 | 160 | 180 | 180 | 180 | 180 | 180 | 180 |
| Approx Mass (kg) | 5 | 7 | 12 | 15 | 18 | 21 | 25 | 29 |

Note: All dimensions may change without notice. The mass figures above are intended as a guide only and may vary depending on ambient conditions. The O.D. values listed are based on manufacturing specification to meet AS4139 requirements. Effective length may vary with joint type. Flush point out.



SLIMDRAIN Linear Grated Drainage

Description

The SlimDrain™ Linear Drainage System is designed for a safer road surface.

- Safe and cost effective
- Eliminates vehicle hazards through surface water
- Provides a smooth 'bike safe' surface.

Using a continuous or semi-continuous narrow grate, the revolutionary SlimDrain[™] helps eliminate dangerous surface 'sheet' stormwater commonly found on roads or large paved areas.

This ponding effect can cause loss of vehicle control if surface water builds up in the roadway. This can be a problem with traditional pit and pipe systems.

Application

The SlimDrain[™] drainage system can be utilised in a number of different methods:

- Invert of kerb
- Against median barrier
- Line drainage in car parks and driveways
- Spill containment

Features

The SlimDrain $^{\text{TM}}$ inlet is a galvanised metal grate with a standard opening width of 48mm. This bikesafe design includes two longitudinal bars with an opening of 14mm.

Combined with FRC Pipe concrete pipe with its high chemical resistance and excellent flow characteristics, SlimDrain[™] is not only able to provide outstanding hydraulic performance but is highly durable and long lasting.

SlimDrain[™] is available with different grate configurations, to suit a range of installation conditions.





Structural

Designed to accommodate wheel loads equivalent to Class D (AS 3996-2006), SlimDrain[™] is installed with an un-reinforced structural concrete surround.

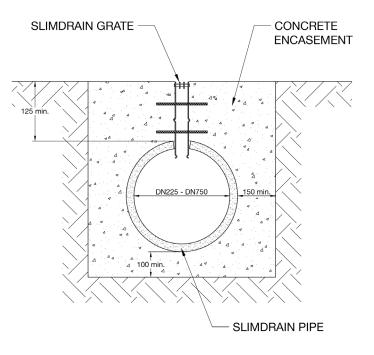
Installation process is simple and efficient. SlimDrain[™] can be finished with a variety of surface treatments to suit local site or project conditions.

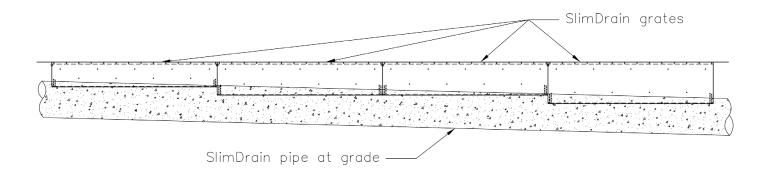
Hydraulic

The combination of the carrier pipe and variable depth grates means that SlimDrainTM can be used in applications with limited or no surface grade.

SlimDrain[™] grates can be installed in continuous lengths over 150m with 0.2% pipe grade. RCPA can provide assistance in calculating the installed grate requirements.

As SlimDrain[™] operates as a continuous inlet channel, determination of grate inlet flow and pipe capacity for SlimDrain[™] requires an alternative calculation method to standard pit and pipe construction. Use of the "Wallingford" method provides a simple solution of the pipe flow, for a given pipe size, installed gradient and flow depth. Contact RCPA for support in applying this methodology.







Description

The slotted Aquifer[™] Subsoil Drainage pipes maintain high strength and are the ideal answer to ground dewatering in a variety of applications.

Application

From water sensitive urban design, to railway ballast drainage, the uses for Aquifer[™] Subsoil Drainage pipes are limited only by the designers imagination.

Features

Having been proven on a wide range of railway ballast drainage and permeable road pavement drainage applications, the strength of Aquifer™ pipes are without equal.

When used in water sensitive urban design, the range of Aquifer™ Subsoil Drainage pipes can be directly connected into the drainage system with the use of a complementary range of pits and accessory products.






Technical Specifications


| Nominal Pipe Size DN (mm) | Product Code | Strength Class (AS3725) |
|---------------------------|--------------|-------------------------|
| 225 | 403136 | 4 |
| 300 | 403155 | 4 |
| 375 | 403174 | 4 |
| 450 | 404165 | 2 |
| 525 | 404166 | 2 |
| 600 | 404150 | 2 |
| 675 | 404167 | 2 |
| 750 | 404168 | 2 |

| Total Slots per pipe | Rows per pipe | Effective slot length | Slot Width | Total slotApproximatearea perproportion of Full PipepipeFlow below slots | | | |
|-------------------------|------------------|--------------------------|---------------|--|------------|----------|--|
| | | | | | Slots Down | Slots Up | |
| 8 | 2 | 300mm | 5mm | 11.800mm ² | 25% | 80% | |

Note:

All dimensions are nominal
Aquifer subsoil drainage comes with RCPA[™] Precision Joint Technology






Open Channel Drainage

Description

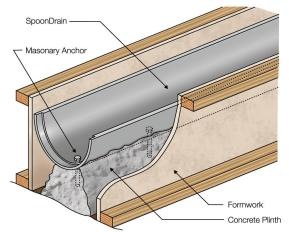
Looking for a quick solution to forming open channel drains? Using SpoonDrain[™] as a permanent formwork allows for rapid construction with minimal hand finishing of placed concrete. Available in sizes from 225 up to 750mm, there is a size to suit any application.

Benefits

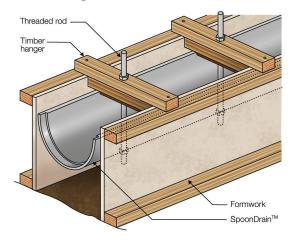
- Rapid setup of forms and location braces.
- Easy placement of backfill concrete with minimal labour required.
- Minimal finishing of backfill concrete.
- Smooth surface finish.
- Hydraulically efficient.



Concrete Plinth Installation



Timber Hanger Installation



Design

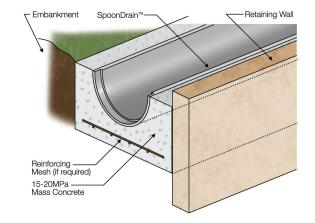
Simple, easy to use SpoonDrain[™] almost designs itself. Typically backed by mass concrete support, the SpoonDrain system acts as a permanent formwork for the smooth drainage channel providing quick and easy installation.

In most cases reinforcing mesh is not required, however this should be checked by an appropriately qualified person for site specific requirements.



Timber Hanger Installation

| Sizes (mm) | Product Code | Approx. Mass (kg) |
|------------|-----------------|----------------------|
| 225 | 403128 | 49 |
| 300 | 403144 | 70 |
| 375 | 403165 | 98 |
| 450 | 402436 | 137 |
| 525 | 402368 | 172 |
| 600 | 402400 | 222 |
| 675 | 404759 | 292 |
| 750 | 403890 | 314 |



Customer Sales & Service Team

Committed to excellence

Tailored product solutions for your unique project.

The RCPA Customer Service team offers tailored solutions for your unique project needs. Our dedicated team of customer service specialists are comprehensively trained in all areas of service fulfilment.

Customers can expect a premium level of service delivery focused on their specific needs - at RCPA, no two customers are the same and our approach to service delivery reflects this.

Service Commitment

AAs our valued clients our service commitment to you is of utmost importance. We pride ourselves in responding to the needs of our clients and achieving the best outcome for you.

We can assist you with choosing the right product, quotations, product support, provide streamlined ordering options, manage delivery expectations and resolve any issues you may have! Customers can expect a dedicated customer service contact who has an intimate understanding of their account.

What you can expect

At RCPA, we understand how important it is for seamless and efficient service and as such you can always expect:

- Your quotation to be delivered within 48 hours of request
- Access to an experienced customer service representative who understands your account
- Dedicated product specialists to assist you with your needs
- A solutions focused team committed to ensuring your project runs smoothly.



During installation or handling:

- Work in outdoor areas with ample ventilation;
- Minimise dust when cutting by using a dust-reducing circular saw attached to a HEPA vacuum; or using suitable wet cutting equipment to suppress dust;
- Warn others in the immediate area to avoid breathing dust;
- Wear a property-fitted, approved dust mask or respirator (e.g. P1 or P2) in accordance with applicable government regulations and manufacturer instructions to further limit respirable silica exposures. During clean-up, use HEPA vacuums or wet cleanup methods - never dry sweep.

WARNING DO NOT BREATHE DUST AND CUT ONLY IN WELL VENTILATED AREA.

RCPA products contain sand, a source of respirable crystalline silica which is considered by some international authorities to be a cause of cancer from some occupational sources.

Breathing excessive amounts of respirable silica dust can also cause a disabling and potentially fatal lung disease called silicosis, and has been linked with other diseases. Some studies suggest smoking may increase these risks.

For further information such as Installation Instructions or Safety Data Sheets, please ask RCPA on 1800 659 850.

FAILURE TO ADHERE TO OUR WARNINGS, MATERIAL SAFETY DATA SHEETS, AND INSTAL-LATION INSTRUCTIONS MAY LEAD TO SERIOUS PERSONAL INJURY OR DEATH.



Contact: 1800 659 850 rcpa.com.au

February 2021

THE AUSTRALIAN PIPE COMPANY